

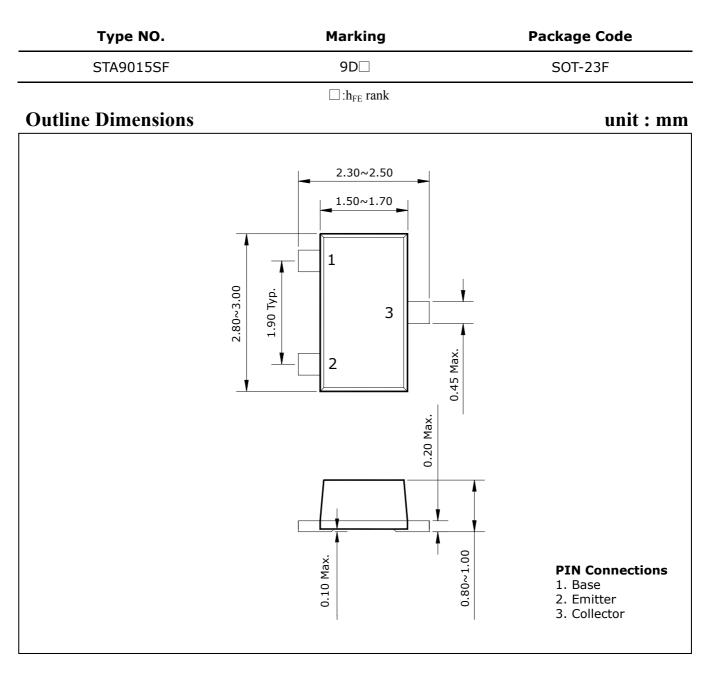
Description

- General purpose application.
- Switching application.

Features

- Excellent hre linearity : hre($I_C=0.1mA$) / hre($I_C=2mA$) = 0.95(Typ.)
- Complementary pair with STC9014SF

Ordering Information



STA9015SF

Absolute Maximum Ratings

Absolute Maximum Ratings			(Ta=25°C)
Characteristic	Symbol	Rating	Unit
Collector-base voltage	V _{CBO}	-50	V
Collector-emitter voltage	V _{CEO}	-50	V
Emitter-base voltage	V _{EBO}	-5	V
Collector current	I _C	-150	mA
Collector power dissipation	P _C *	350	mW
Junction temperature	TJ	150	°C
Storage temperature range	T _{stg}	-55~150	°C

* : Package mounted on 99.5% Alumina 10×8×0.6mm

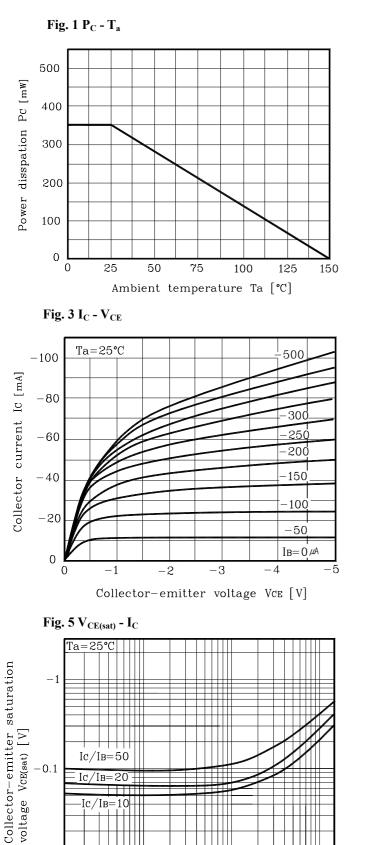
Electrical Characteristics

Electrical Characteristics (Ta=						=25°C)
Characteristic	Symbol	Test Condition	Min.	Тур.	Max.	Unit
Collector-emitter breakdown voltage	BV_{CEO}	I_C =-1mA, I_B =0	-50	-	-	V
Collector cut-off current	I_{CBO}	V_{CB} =-50V, I_{E} =0	-	-	-50	nA
Emitter cut-off current	\mathbf{I}_{EBO}	V _{EB} =-5V, I _C =0	-	-	-100	nA
DC current gain	${\sf h}_{\sf FE}^{*}$	V_{CE} =-5V, I _C =-1mA	100	-	1000	-
Collector-emitter saturation voltage	$V_{CE(sat)}$	I_C =-100mA, I_B =-10mA	-	-0.1	-0.3	V
Base-emitter voltage	V_{BE}	V_{CE} =-5V, I _C =-1mA	-	-0.63	-0.8	V
Transition frequency	f_{T}	V_{CE} =-10V, I_C =-1mA	-	130	-	MHz
Collector output capacitance	C _{ob}	V_{CB} =-10V, I_E =0, f=1MHz	-	4	-	pF

*: h_{FE} rank / B : 100~300, C : 200~600, D : 400~1000.

STA9015SF

Electrical Characteristic Curves



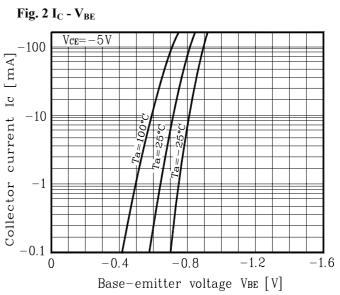
Ic/Ib=20 Ic/IB=10

-1

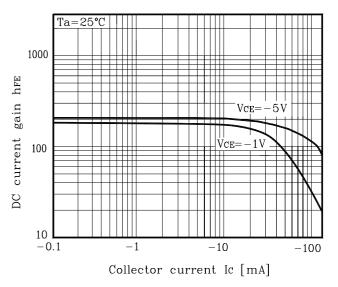
-10

Collector current Ic [mA]

-0.01 L







-100

STA9015SF

The AUK Corp. products are intended for the use as components in general electronic equipment (Office and communication equipment, measuring equipment, home appliance, etc.).

Please make sure that you consult with us before you use these AUK Corp. products in equipments which require high quality and / or reliability, and in equipments which could have major impact to the welfare of human life(atomic energy control, airplane, spaceship, transportation, combustion control, all types of safety device, etc.). AUK Corp. cannot accept liability to any damage which may occur in case these AUK Corp. products were used in the mentioned equipments without prior consultation with AUK Corp..

Specifications mentioned in this publication are subject to change without notice.